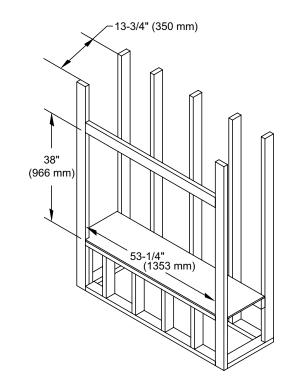
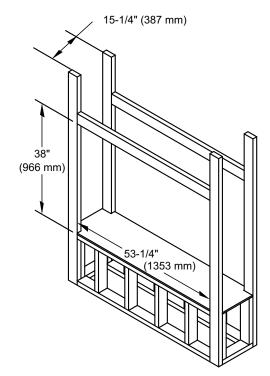
VENICE LIGHTS™ SERIES

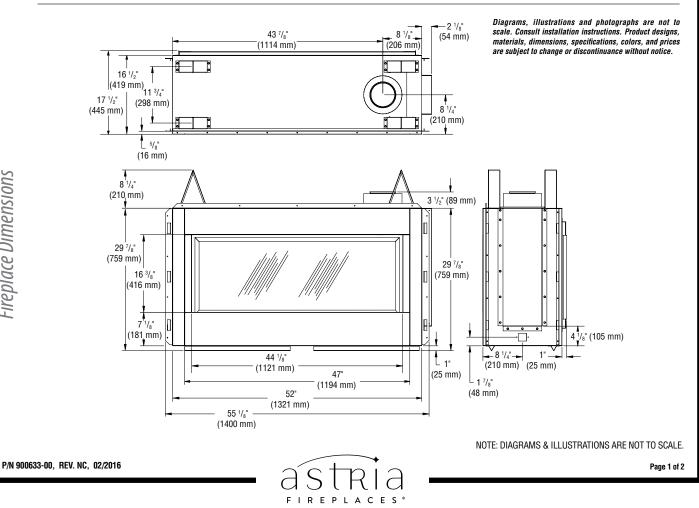
DIRECT-VENT FIREPLACES



Framing Dimensions for One Sided Application



Framing Dimensions for See-Thru Application



Framing Dimensions

Fireplace Dimensions

VENICE LIGHTS™ SERIES

Listing Information

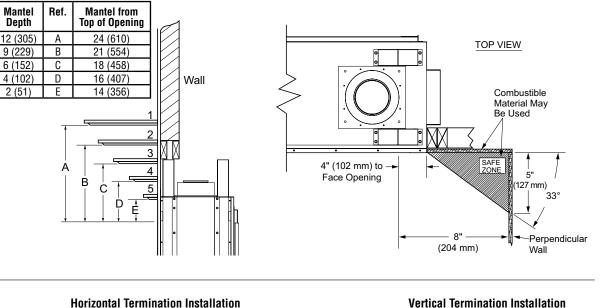
Cat. No.	Model	Weight	Cu. Ft.
F1497	VeniceLightsNE	296 lb.	24.5
F1498	VeniceLightsPE	296 lb.	24.5



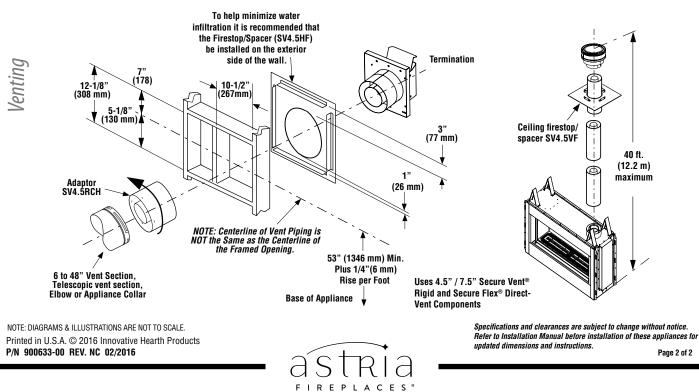
Listed by PFS Corporation to - ANSI Z21.50/CSA 2.22 standard as vented gas fireplace and applicable sections of Z21.97 standard for outdoor decorative gas appliance (When installed as a see-thru unit using outdoor kit model LDSTO).







Vertical Termination Installation



Clearances

Ref.

1

2

3.

4.

5.